



# SYSTEM TERRA TK 100 ALUMINUM FLOOD PROTECTION SYSTEM TECHNICAL DATA

#### Flood protection:

#### Urgent need for action.

People have settled near rivers and coasts for thousands of years. Over the past few centuries river courses have been straightened and constricted, flood plains reclaimed and built on, and forests cut down. The consequences of these human interventions are climate change and an increasing number of environmental disasters. Floods, formerly once-in-a-century events, are occurring more and more frequently.

Experts are agreed that urgent action is needed: flood damage already tops the European loss statistics. Some of the losses are foreseeable and can be prevented by flood protection measures matched to local requirements. Flood protection and prevention are therefore among the most urgent tasks facing the local communities concerned.

#### End-to-end competence.

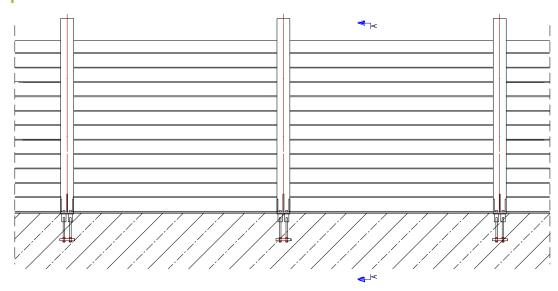
terra infrastructure is a world-renowned supplier of flood protection equipment. We offer a broad spectrum of highquality products and diverse technical services in hydraulic engineering and water management.

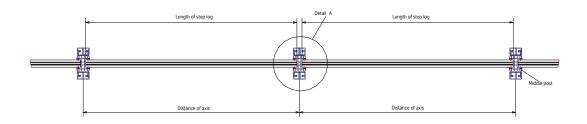
#### Content

01 Flood protection systems Flood protection wall 03-04 Gap closure 02 Post, stop log Load cases 06-10 Post height and stop log length 03 **Anchor plate systems** Anchor plate AP 100 T1 - T4 11-14 04 Wall connecting post Connecting with concrete anchor 16 Connecting with screw 05 Corner post, Anchor plate 17 Corner post 18-19 Anchor plate 90 degree 06 **Special systems** 20-23 System pocket foundation 24-26 Connection to the sheet pile 07 Sealing Base – post - and stop log sealing 80 **Locking system** 28 Stop log locking system 09 Storage system

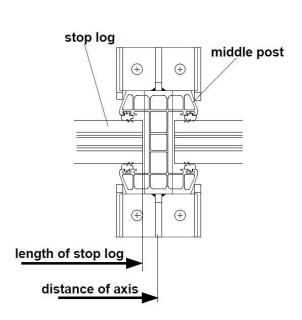
Storage boxes for stop logs and posts

### Flood protection wall

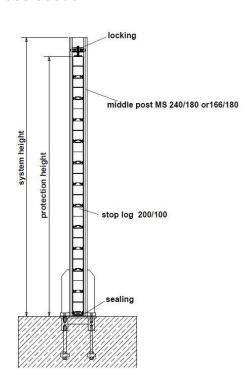




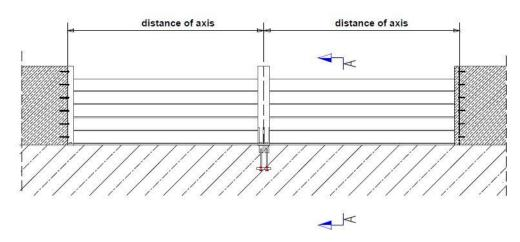
#### Detail A

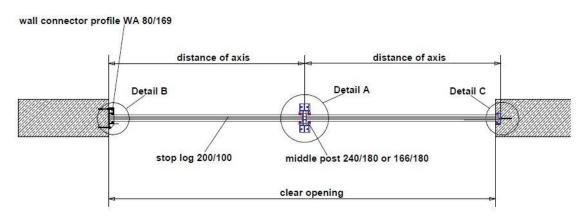


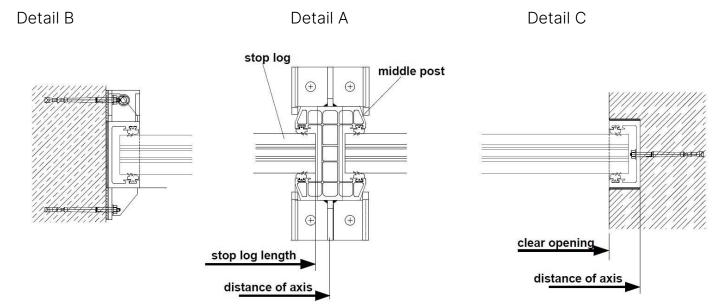
#### Cross section A-A



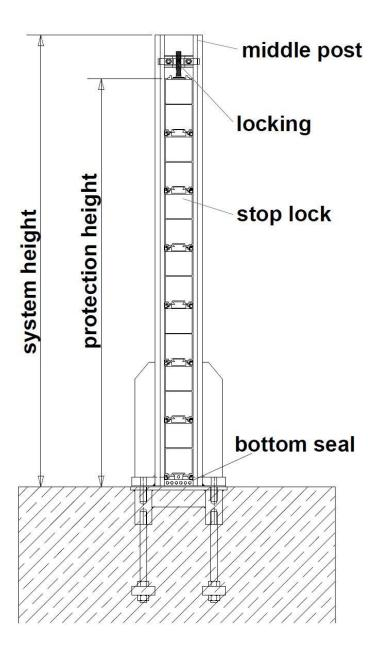
## System definition: Flood protection





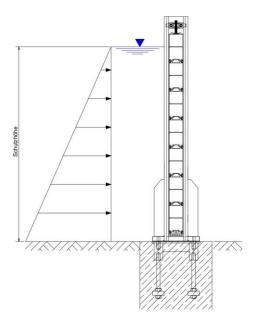


#### Cross section A-A



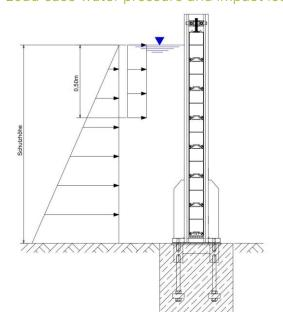
#### Two load cases

#### Load case water pressure



To 1) Hydrostatic water pressure with a weight density of 10 kN/m³ and a safety factor of 1,35.

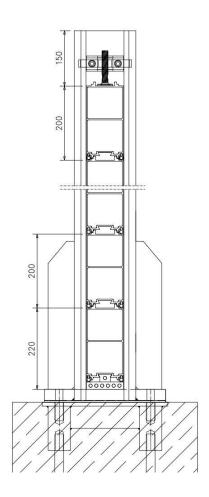
#### Load case water pressure and impact load



To 2) In addition to the hydrostatic water pressure an impact load of 20 kN on an area of 50cm x 50cm should be considered.

Further loads as flow pressure, wave impact, ice impact, vehicle impact and load of people are not considered here.

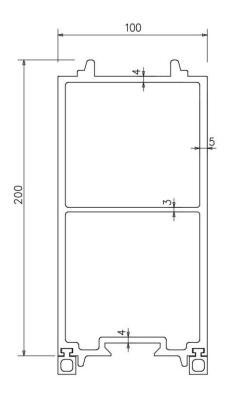
## Stop log height



#### System 100 x 200

Numbers of stop log	Protection height mm	Post height mm
1	220	370
2	420	570
3	620	770
4	820	970
5	1020	1170
6	1220	1370
 7	1420	1570
8	1620	1770
9	1820	1970
 10	2020	2170
11	2220	2370
 12	2420	2570
13	2620	2770
14	2820	2970
15	3020	3170

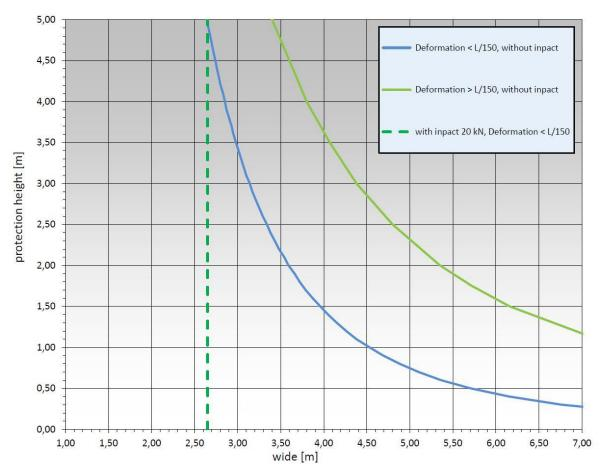
## Aluminum stop log SL 200x100 L (on request)



# Daten Moment of inertia I 520.3 cm<sup>4</sup> Section modulus W 104 cm<sup>3</sup> Cross section A 32.23 cm<sup>2</sup>

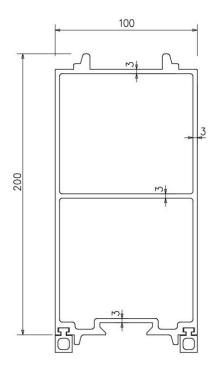
Material EN AW-6063 [AIMg0,7Si] T66

8.70 kg/m

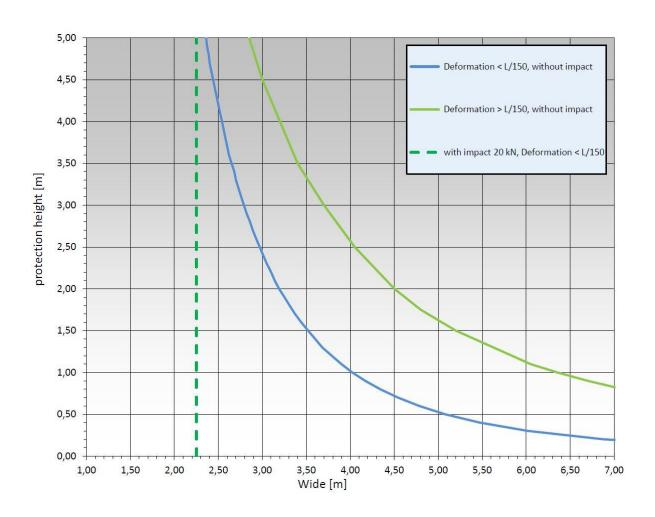


Weight

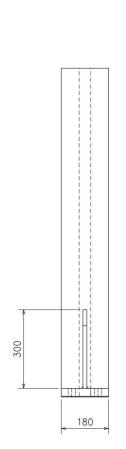
## Aluminum stop log SL 200x100 S

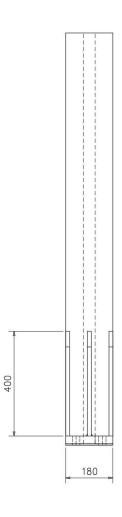


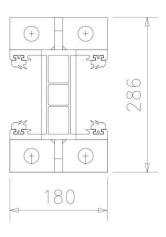
Daten		
Moment of inertia	l	366.5 cm <sup>4</sup>
Section modulus	W	73.3 cm <sup>3</sup>
Cross section	Α	24.00 cm <sup>2</sup>
Weight		6.47 kg/m
Material		EN AW-6063 [AIMg0,7Si] T66

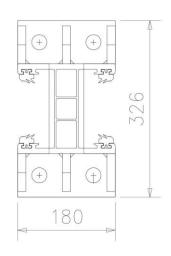


#### Post MP 166 x 180









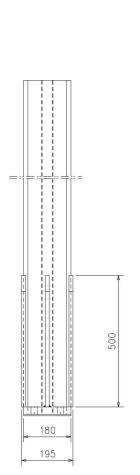
	Height (mm)	max. wide (mm)	Weight (kg)	Anchor plate
	200	6000	10.51	
	400	6000	13.43	
MS -	600	6000	16.35	
166x180 S	800	5000	19.27	300x200
_	1000	4000	22.18	
_	1200	3500	25.11	
	1400	3000	28.03	
MS -	1600	3000	32.65	
166x180 L _	1800	3000	35.57	340x200
_	2000	2500	38.49	

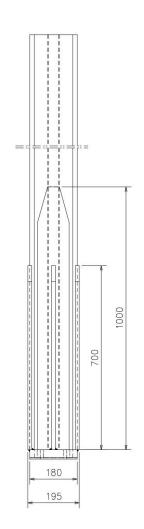
	(mm)	(mm)	(kg)	plate
_	200	6000	10.51	300x200
	400	6000	13.43	
	600	6000	16.35	
MS -	800	5000	19.27	
_	1000	4000	22.18	
_	1200	3500	25.11	
	1400	3000	28.03	
140	1600	3000	32.65	
MS -	1800	3000	35.57	340x200
	2000	2500	38.49	

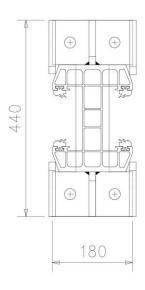
(Posts are calculated as a freestanding system, with back supports, greater protection heights are possible)

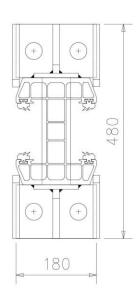
#### Daten

323 cm <sup>3</sup>
54.06 cm <sup>2</sup>
14.6 kg/m
EN AW-6082 [AIMgSi1] T6







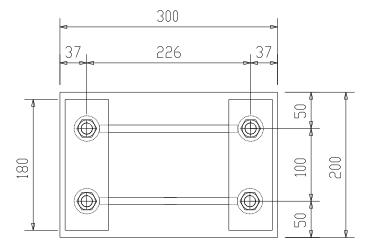


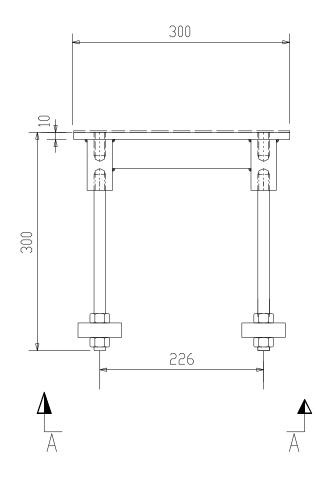
	Height (mm)	max. wide (mm)	Weight (kg)	Anchor plate
	1200	6000	38.93	
	1400	5500	43.31	
_	1600	5000	47.54	440x200
MS — 240x180 S —	1800	4500	52.07	
	2000	3500	56.45	
	2200	3000	60.53	
	2400	2500	65.21	
	2600	3000	70.72	
MS — 240x180 L —	2800	2500	75.10	480x200
	3000	2000	79.84	

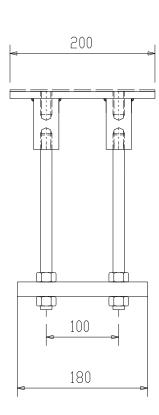
Moment of inertial	I	7125 cm <sup>4</sup>
Section modulus	W	594 cm <sup>3</sup>
Cross section	Α	80.96 cm <sup>2</sup>
Weight		21.9 kg/m
Material		EN AW-6082 [AIMgSi1] T6

(Posts are calculated as a freestanding system, with back supports, greater protection heights are possible)

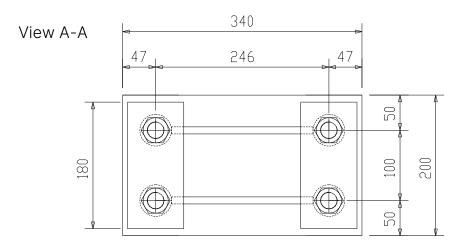
View A-A

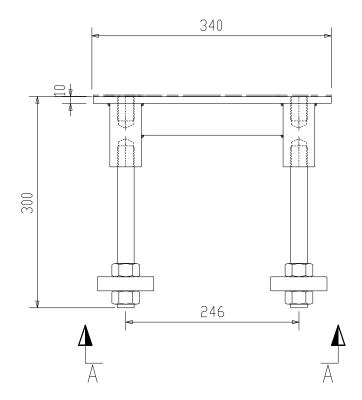


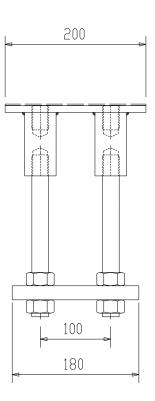




Stainless steel	1.4301	Top plate / threaded sleeve
Steel	S 355	Connecting plate
Steel	8.8	Threaded bolt / Nuts
Oteel	0.0	
Weight	24.49 kg	
Weight	24.43 kg	

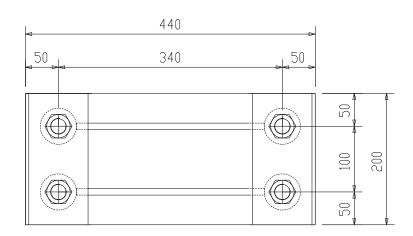


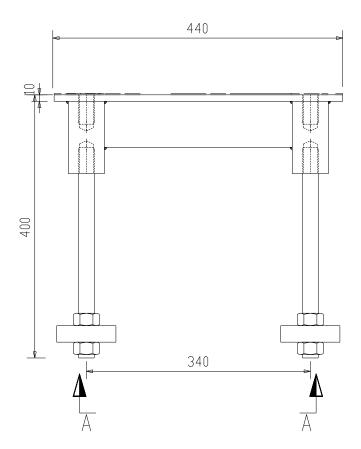


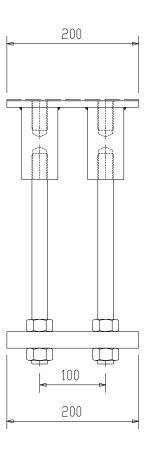


Stainless steel	1.4301	Top plate / threaded sleeve
Steel	S 355	Connecting plate
Steel	8.8	Threaded bolt / Nuts
Weight	29.77 kg	

### View A-A

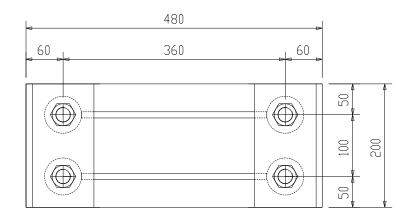


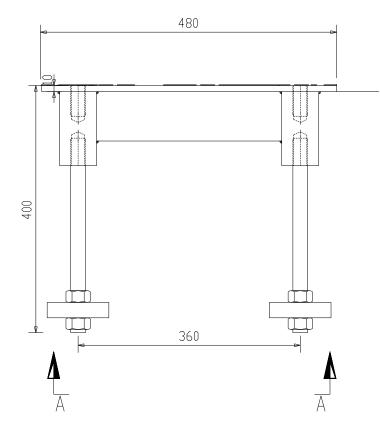


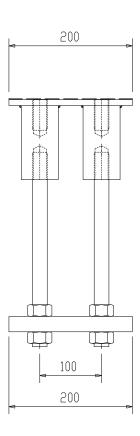


Stainless steel	1.4301	Top plate / threaded sleeve
Steel	S 355	Connecting plate
Steel	8.8	Threaded bolt / Nuts
Weight	38.53 kg	

### View A-A



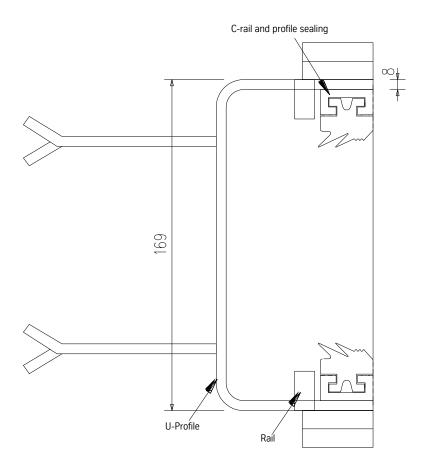




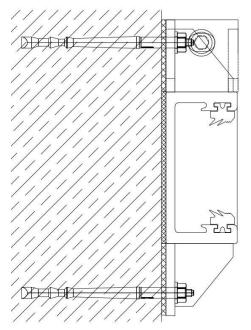
Stainless steel	1.4301	Top plate / threaded sleeve
Steel	S 355	Connecting plate
Steel	8.8	Threaded bolt / Nuts
Weight	47.86 kg	

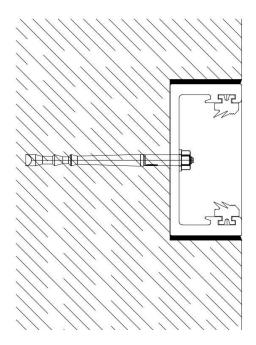
## Wall connecting post (Embedded during concreting)

Material: Stainless steel 1.4301



## End post EP 80 x 169

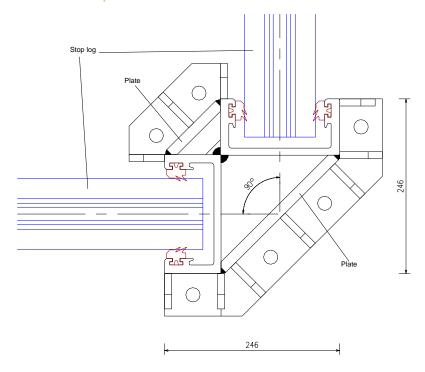




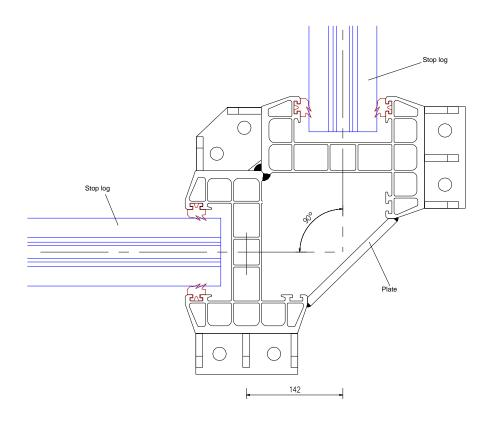
#### Technical data

Moment of inertia	I	1611 cm <sup>4</sup>
Section modulus	W	191 cm <sup>3</sup>
Cross section	Α	37.47 cm <sup>2</sup>
Weight		10.1 kg/m
Material		EN AW-6082 T6

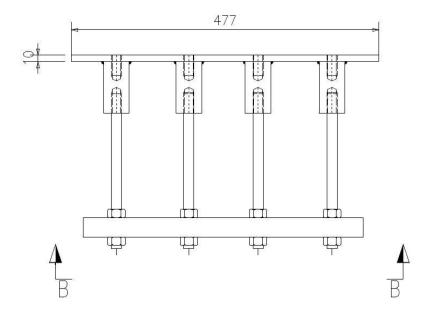
## Corner post 90° with endpost profile Standard corner post



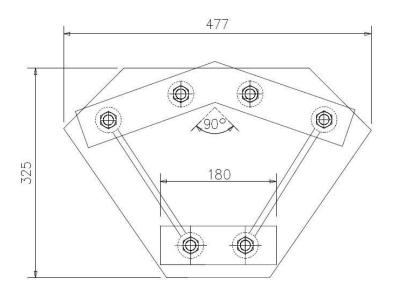
## Corner post 90° with post MP 240x180 Special corner post for large force impact



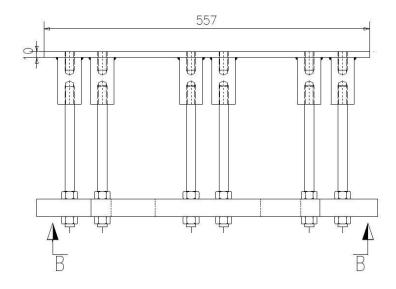
## Anchor plate: 90° post

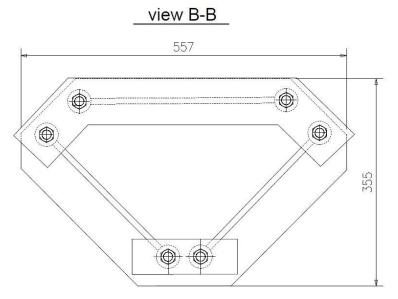


## view B-B



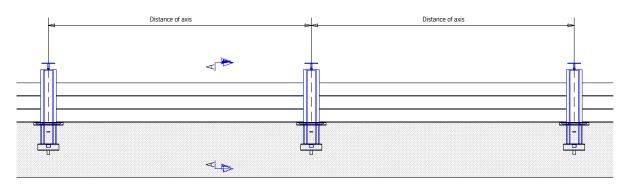
Stainless steel	1.4301	Top plate / Threaded sleeve
Steel	S 355	Connecting plate
Steel	8.8	Threaded bolts / Nuts

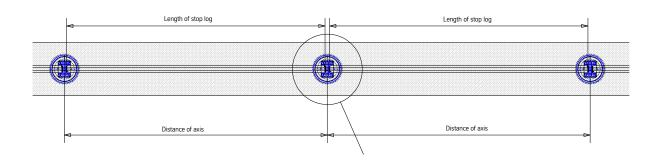




Stainless steel	1.4301	Top plate / Threaded sleeve
Steel	S 355	Connecting plate
Steel	8.8	Threaded bolts / Nuts

## System pocket foundation\*

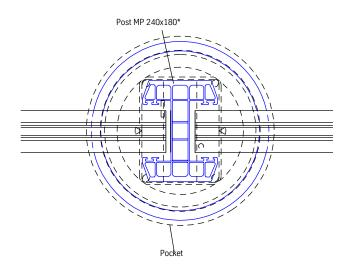


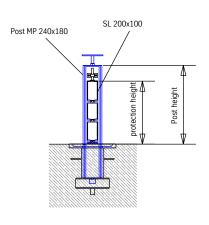


<sup>\*</sup>also available for small systems

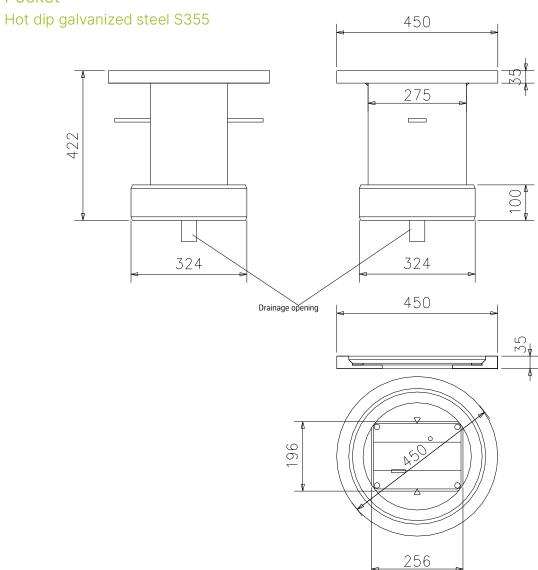
#### Detail A

### Cross section A - A

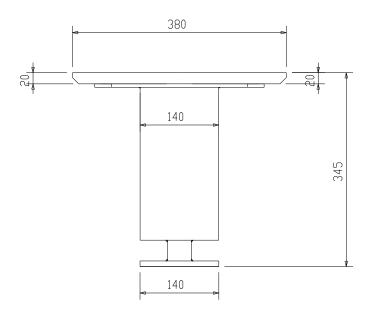


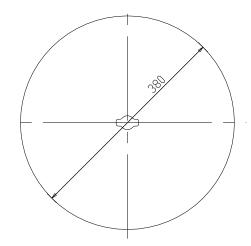


### Pocket

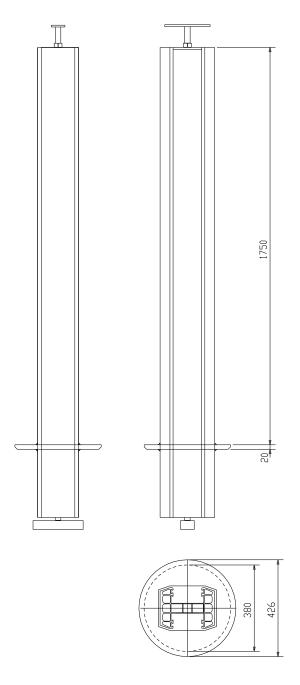


Pocket cover Hot dip galvanized steel S355



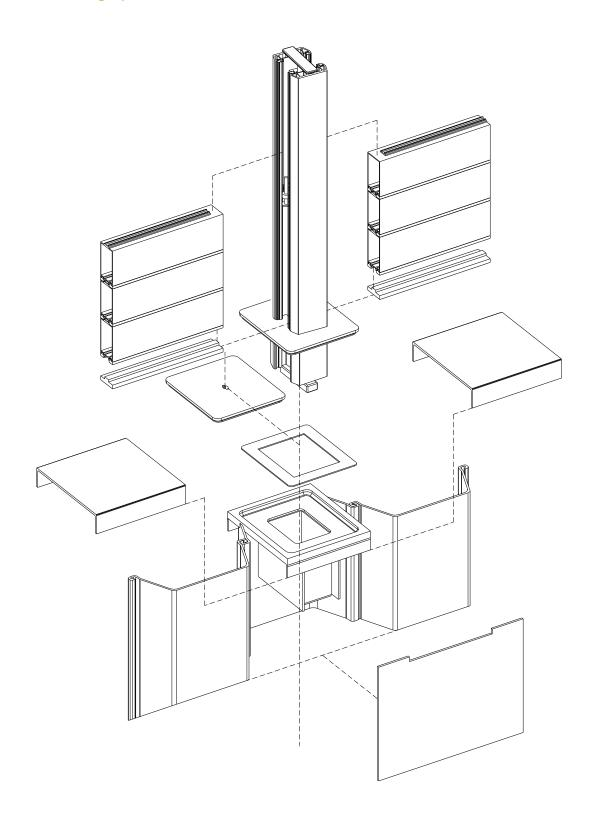


## Fast construction post with pocket

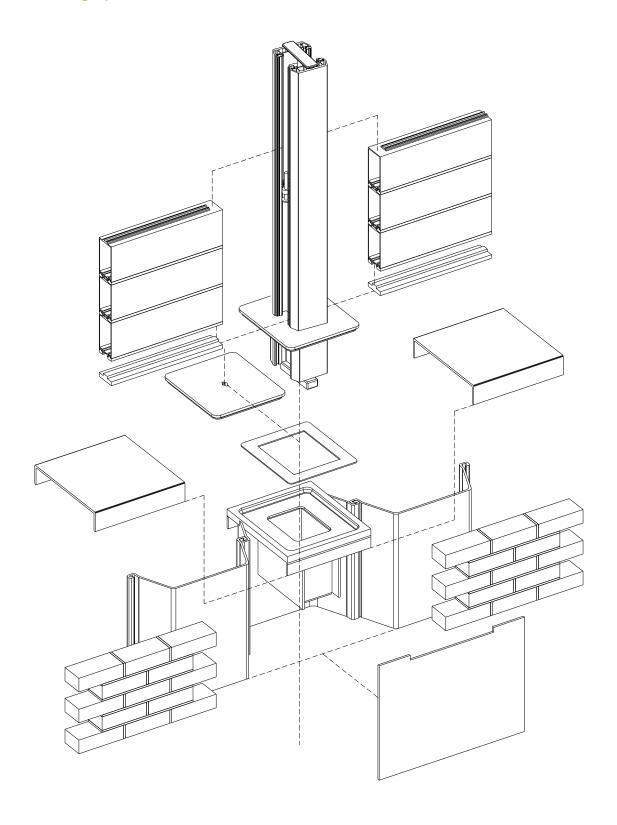


Aluminum	Post EN AW 6063 T66
Weight	approx. 37.50 kg/m
Steel	Locking S 355

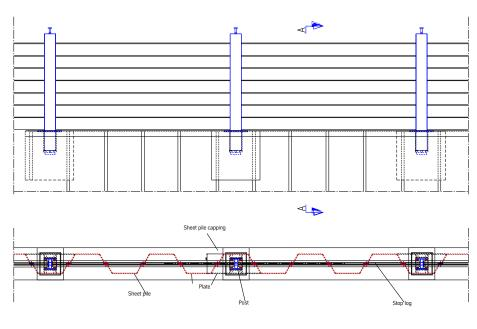
## Special system: Connection to sheet pile without cladding system

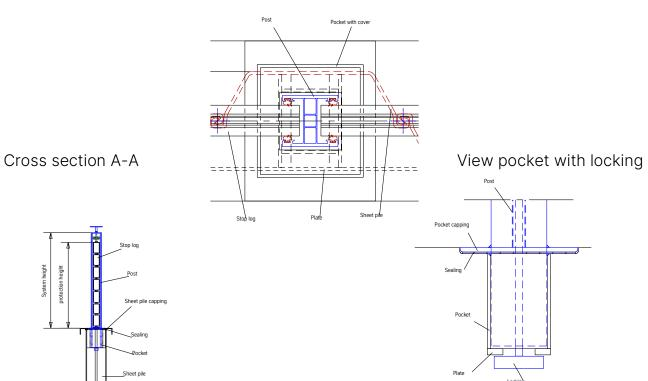


## Special system: Connection to sheet pile with cladding system



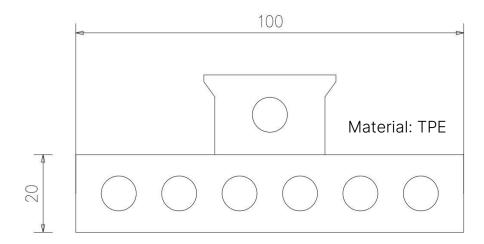
## Special system: Connection to sheet pile (wall details)





## Sealing system

### Base seal



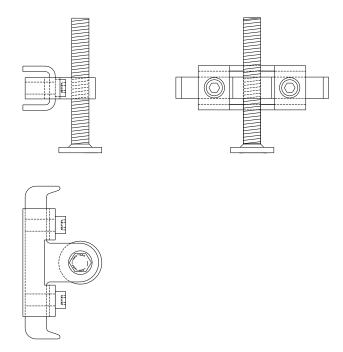
Post seal Stop log seal

Material: EPDM

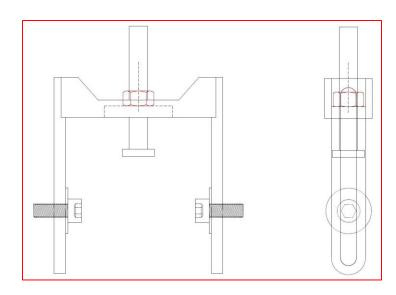
Material: EPDM

Material: Stainless steel 1.4301

Use for all posts and wall connectors of System terra tk 100

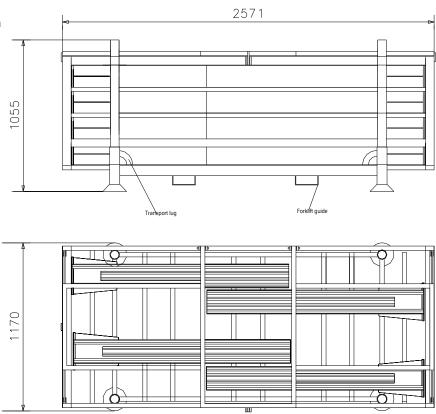


Use only with stainless steel wall connectors on page 15. Used when a level top edge of wall and stop log is required. It is not suitable in posts area.

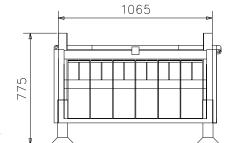


## Storgage system

Lattice wall in side view not drawn



Contact of the components prevented by plastic profiles Components are fixed in the pallet with tension belts



Intermediate layer: anti-slip mat and woods Components are fixed in the pallets with tension belts



terra infrastructure GmbH, Hollestr. 7a, 45127 Essen, Germany T: +49 201 5657832110 info@terra-infrastructure.com | www.terra-infrastructure.com

#### Australia, New Zealand

terra infrastructure Ltd., Level 5, Tower B 799 Pacific Highway Chatswood NSW 2067, Australia P: +61 2 8448-3555 www.terra.infrastructure.com/au

#### **Baltic States**

terra infrastructure UAB, Liepų str. 83, 93269 Klaipėda, Lithuania P: +370 46 355-401 www.terra.infrastructure.com/lt

#### **Russian Federation**

OOO terra infrastructure, Bolschevikov Str. 54 B, office 211, 193315 St. Petersburg, Russia P: +7 812 337-6510 www.terra.infrastructure.com/ru